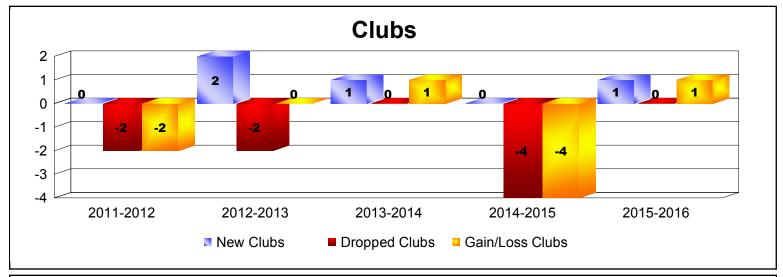
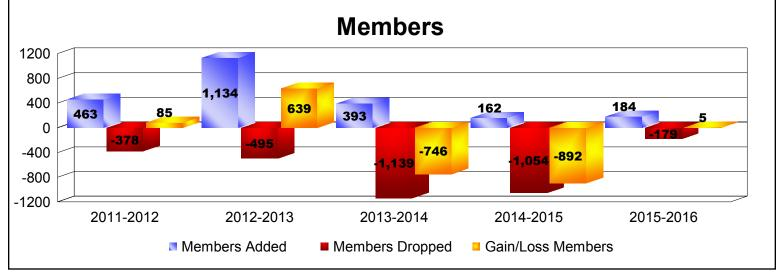
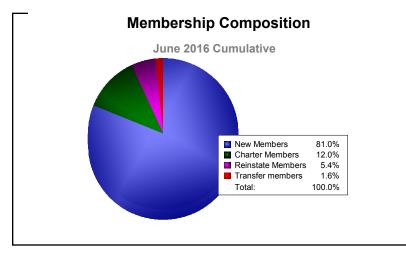
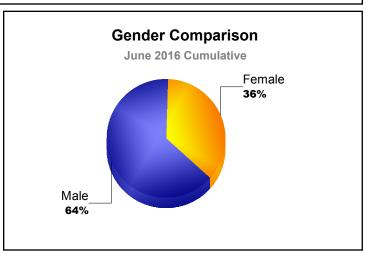
District 323A1 As of June 2016 Cumulative

Year	New Clubs	Dropped Clubs	Gain/ Loss Clubs	New Members	Charter Members	Reinstate Members	Transfer Members	Total Member Added	Total Members Dropped	Gain/ Loss Members
2011-2012	0	-2	-2	452	0	8	3	463	-378	85
2012-2013	2	-2	0	805	75	247	7	1134	-495	639
2013-2014	1	0	1	319	31	40	3	393	-1139	-746
2014-2015	0	-4	-4	113	9	37	3	162	-1054	-892
2015-2016	1	0	1	149	22	10	3	184	-179	5
Average	1	-2	-1	368	27	68	4	467	-649	-182









MBR0065 Page 1 of 1 9/15/2016 10:43:31AM